Snap-in rocker switches



### **DISTINCTIVE FEATURES**

Double insulation
Epoxy sealed terminals
UL approved



#### **ELECTRICAL SPECIFICATIONS**

- Max. current/voltage rating with resistive load :
- silver contacts (code 1) and gold plated silver contacts (code 2) :  $4\ \mbox{A}\ 30\ \mbox{VDC}$
- gold plated brass contacts (code 0): 0.4 VA 20 V AC or DC
- Initial contact resistance :  $10 \text{ m}\Omega$  max.
- Insulation resistance : 10,000 M $\Omega$  min.
- Dielectric strength :
  - 1,000 Vrms 50 Hz min. between terminals
- 4,000 Vrms 50 Hz min. between terminals and metal panel
- Electrical life: 50,000 cycles



#### **GENERAL SPECIFICATIONS**

- Panel thickness: 1 (.039) to 3 mm (.118) max.
- Operating temperature : -40 °C to +85 °C (-40 °F to +185 °F)



#### **MATERIALS**

- Case : PES
- Actuator : polyamide
- Contacts
  - 0: brass, gold plated
  - 1: silver
  - 2: silver, gold plated
  - 5: special contact, lower rating
  - Minimum quantity: consult factory.
- Terminal seal : epoxy

APEM products may be recycled at end-of-life for the re-claiming of valuable metal components.

The company reserves the right to change specifications without notice.

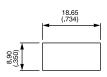




Snap-in rocker switches



## PANEL CUT-OUT



#### **AGENCY APPROVALS**



2 A 250 VAC 4 A 125 VAC

Availability: consult factory for details or approved models.

**Marking:** to order switches marked with above approvals, complete last box of ordering format.



### **ELECTRICAL FUNCTIONS**

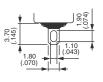




## **TERMINALS**



Straight PC

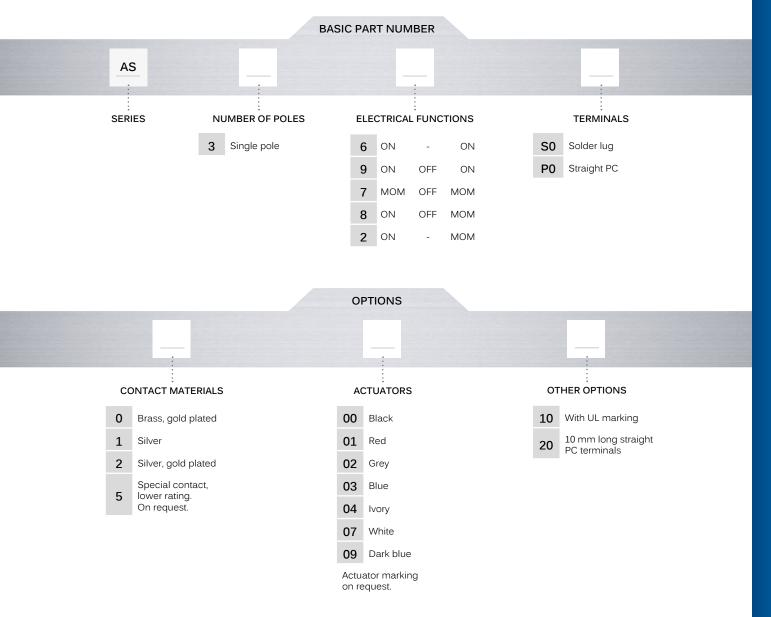


Solder lug

### Snap-in rocker switches



#### **BUILD YOUR PART NUMBER**





#### **ABOUT THIS SERIES**

On the following pages, you will find successively basic part numbers of switches and options in the same order as in above chart.

Notice: please note that not all combinations of above numbers are available. Refer to the following pages for further information.

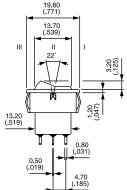
Snap-in rocker switches

#### **SOLDER LUG TERMINALS**



	III	II	I
AS36S0	ON	-	ON
AS39S0	ON	OFF	ON
AS37S0	MOM	OFF	MOM
AS38S0	ON	OFF	MOM
AS32S0	ON	-	MOM

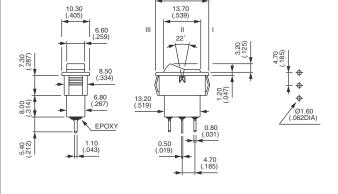
#### 10.30 (.405) 6.60 (.259) 0.(259) 0.(334) 6.80 (.334) 0.(267) 0.(267) 0.(270)



#### STRAIGHT PC TERMINALS



	III	II	'
AS36P0	ON	-	ON
AS39P0	ON	OFF	ON
AS37P0	MOM	OFF	MOM
AS38P0	ON	OFF	MOM
AS32P0	ON	-	MOM



#### **CONTACT MATERIALS**

BASIC P/N

- **0** Brass, gold plated
- 1 Silver
- 2 Silver, gold plated
- 5 Special contact, lower rating. Minimum quantity. Consult factory

#### **ACTUATORS**

BASIC P/N

00	Black	

- **01** Red
- **02** Grey
- 03 Blue
- 04 Ivory
- 07 White
- 09 Dark blue

For marking on actuator, consult factory.

Snap-in rocker switches

#### OTHER OPTIONS

BASIC P/N

- 10 With UL marking
- 20 10 mm (.393) long straight PC terminals

