A DEN

MSG series

Rugged switch guards for switch series 12000 - 3500 - 600H - 6000



DISTINCTIVE FEATURES

Robust For harsh environments Modern, patented design



GENERAL SPECIFICATIONS

- APEM SAS patented design
- Operating temperature : -40 °C to +85 °C (-40 °F to +185 °F)
- Storage temperature : -55 °C to +85 °C (-67 °F to +185 °F)
- Salt spray: IEC 60068-2-11, test KA, 96 hours
- Mechanical life: 20,000 cycles
- Switch guards are designed to prevent accidental lever operation on switches with Ø 11.9 (.468) or Ø 12 (.472) threaded bushing and lever length 17.5 (.688) outside bushing.

When the guard is raised, the lever can be operated freely. When the guard is fully depressed, the lever is reset/locked in a stable position.

Note: For correct switch operation, the switch guard should be adjusted properly (see "Mounting" below).



MATERIALS

- Support plate : black stainless steel
- Cap: thermoset

APEM products may be recycled at end-of-life for the re-claiming of valuable metal components.



PANEL CUT-OUT

FOR BUSHING WITH KEYWAY

FOR FLATTED BUSHING





The company reserves the right to change specifications without notice.






MSG series

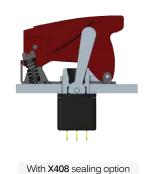
Rugged switch guards for switch series 12000 - 3500 - 600H - 6000



MOUNTING

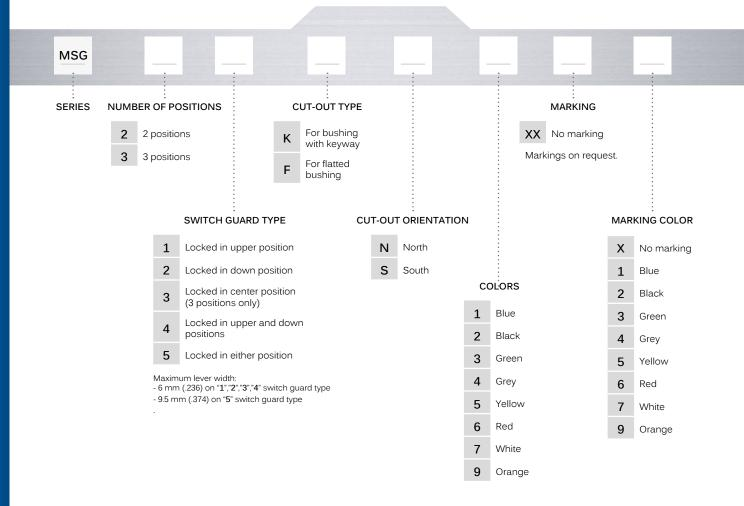






(3)

BUILD YOUR PART NUMBER





ABOUT THIS SERIES

On the following pages, you will find successively basic part numbers and options in the same order as in above chart.

- Notice: please note that not all combinations of above numbers are available. Refer to the following pages for further information.
 - Mounting accessories: supplied with the switch or to order separately (see "Hardware" section of website).

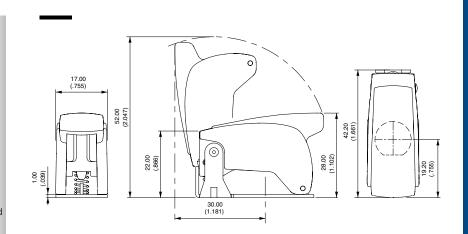
MSG series

Rugged switch guards for switch series 12000 - 3500 - 600H - 6000

DIMENSIONS



Note : \emptyset 1.80 mm holes for wiring a seal are standard on all models.



NUMBER OF POSITIONS

MSG

- 2 2 positions
- 3 3 positions



2



3

SWITCH GUARD TYPE

MSG

- Locked in upper position
- 2 Locked in down position
- 3 Locked in center position (3 positions only)
- 4 Locked in upper and down positions
- 5 Locked in either position

Maximum lever width:

- 6 mm (.236) on "1","2","3","4" switch guard type
- 9.5 mm (.374) on "5" switch guard type











1

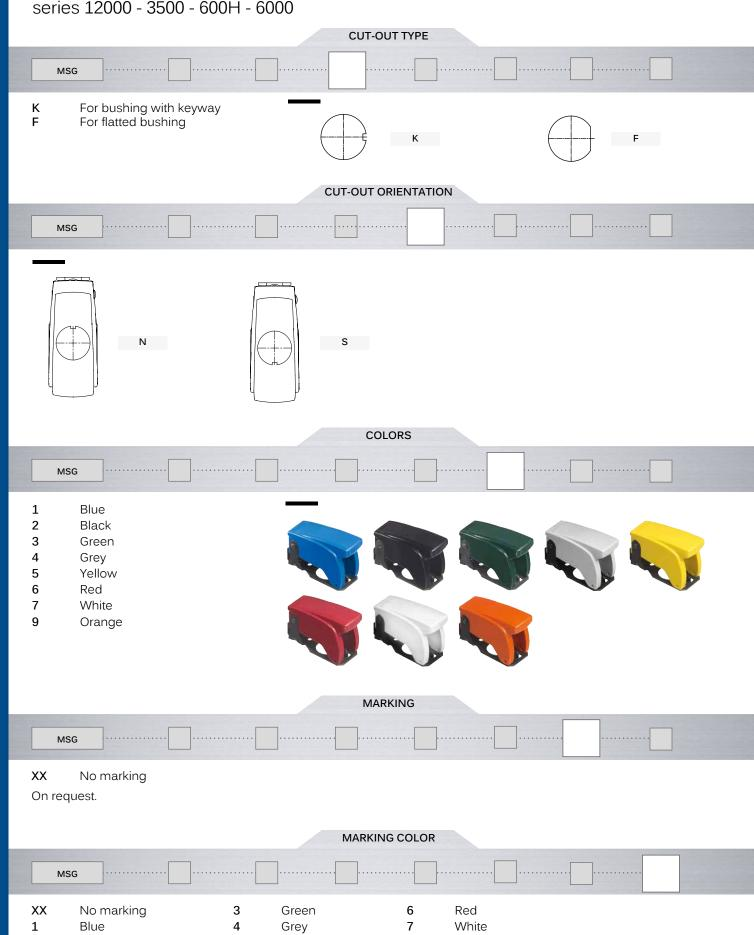
2

3

5

MSG series

Rugged switch guards for switch series 12000 - 3500 - 600H - 6000



2

Black

5

Yellow

9

Orange