

Miniature toggle switches \bullet threaded bushing Ø 11.9 mm



5W500M2209

DISTINCTIVE FEATURES

Bushing Ø 11.9 (15/32) Panel mounting and PCB terminal combination available 1 to 4 pole configurations UL and CSA approved



ELECTRICAL SPECIFICATIONS

• Current/voltage rating with resistive load :

Contact	Maximum	Minimum	Level*
Silver (A)	4 A 30 VDC	50 mA 10 VDC	III and IV
Silver, gold plated (AD)	4 A 30 VDC Gold plating withstands up to 100 mA 30 VDC	10 mA 50 mV 10 μA 5 V	I to IV
Brass, gold plated (CD)	0.4 VA at 20 VAC or DC	10 mA 50 mV 10 μA 5 V	I and II

*For details, see Technical Information on website.

- · For inductive, lamp or capacitive load, consult factory.
- Initial contact resistance : $10 \text{ m}\Omega$ max.
- Insulation resistance : 1,000 $\text{M}\Omega$ min. at 500 VDC
- Dielectric strength : 1,000 Vrms 50 Hz min. between terminals
 1,500 Vrms 50 Hz min. between poles
 1,500 Vrms 50 Hz min. between terminals and frame
- Contact bounce : 2 ms max.
- Electrical life at full load : 50,000 cycles for single and double pole 40,000 cycles for 3 pole 30,000 cycles for 4 pole
- Low level or mechanical life : 100,000 cycles

<u>{</u>0}

GENERAL SPECIFICATIONS

- Torque : 1.25 Nm (.922 Ft.lb) max. applied to nut
- Panel thickness : up to 6 mm (.236)
- Operating temperature : -40 °C to +85 °C (-40 °F to +185 °F)





1

Miniature toggle switches • threaded bushing Ø 11.9 mm

D MATERIALS

- Case : diallylphthalate (DAP) or high temperature plastic material (UL94-V0)
- Actuator : brass, nickel plated
- Bushing : brass, nickel plated
- Housing : stainless steel or steel tin plated
- Contacts
 A : silver
 AD : silver, gold plated
- CD : brass, gold plated
- X814 : for peak currrents, see "Special options".
- Terminal seal : epoxy

AGENCY APPROVALS



3 A 250 VAC, 6 A 125 VAC

Availability : consult factory for details of approved models.

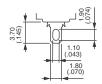
Marking : to order switches marked UL or CSA, complete appropriate box of ordering format. The preferential list does not appear on the switches.

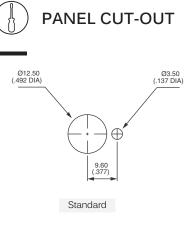
(4)

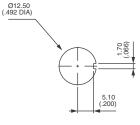
ELECTRICAL FUNCTION



) TERMINALS

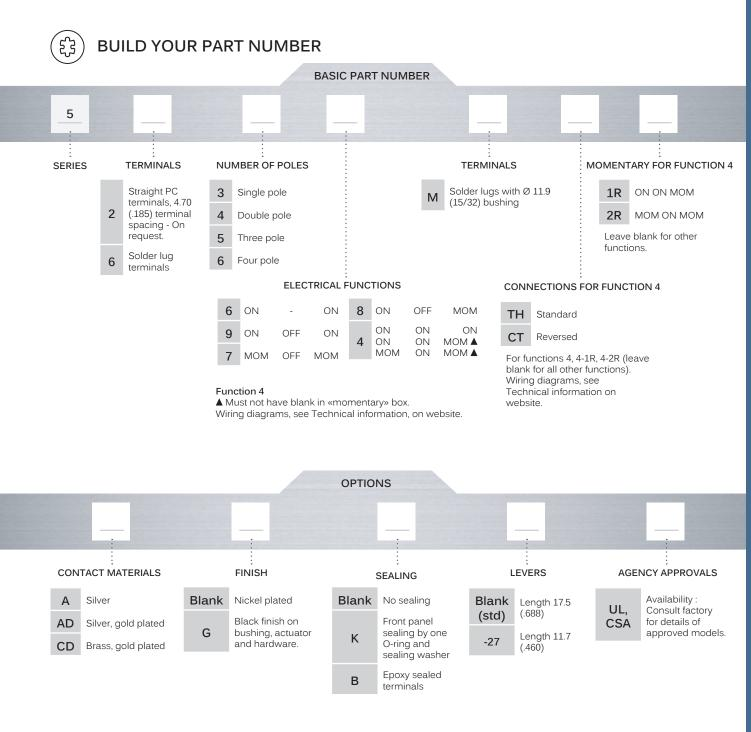






With K sealing option

Miniature toggle switches • threaded bushing Ø 11.9 mm



) ABOUT THIS SERIES

On the following pages, you will find successively basic part numbers of switches and options in the same order as in above chart.

() Notice: please note that not all combinations of above numbers are available. Refer to the following pages for further information.

Mounting accessories : standard hardware supplied with all models : 2 hex nuts 14 mm (.551) across flats and 1 locking ring. Standard and special hardware is presented in the "Hardware" section of website.

3

APEN

Miniature toggle switches • threaded bushing Ø 11.9 mm

SOLDER LUG TERMINALS SINGLE POLE



	III 2-3	Ш	ا 1-2
5636M	ON	-	ON
5639M	ON	OFF	ON
5637M	MOM	OFF	MOM
5638M	ON	OFF	MOM

III 2-3 5-6

ON

ΟN

||

_

OFF

1-2 4-5 ON

ON

ON MOM

MOM

MOM MOM

SOLDER LUG TERMINALS DOUBLE POLE



5647M	MOM	OFF	
5648M	ON	OFF	
5644 M*	ON	ON	
5644M 1R*	ON	ON	
5644M 2R*	MOM	ON	

5646M

5649M

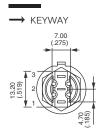
SOLDER LUG TERMINALS THREE POLE

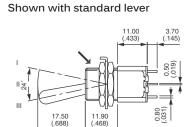
Î		III 2-3 5-6 8-9	II	 1-2 4-5 7-8
	5656M	ON	-	ON
	5659M	ON	OFF	ON
	5657M	MOM	OFF	MOM
	5658M	ON	OFF	MOM

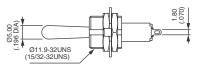
SOLDER LUG TERMINALS FOUR POLE

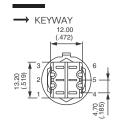


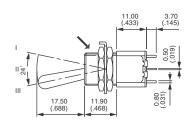
	III 2-3 5-6 8-9 11-12	II	 1-2 4-5 7-8 10-11
5666M	ON	-	ON
5669M	ON	OFF	ON
5667M	MOM	OFF	MOM
5668M	ON	OFF	MOM
5664 M*	ON	ON	ON
5664M 1R*	ON	ON	MOM
5664M 2R*	MOM	ON	MOM

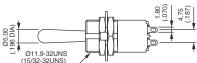






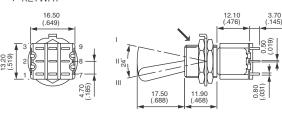


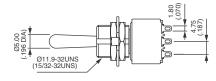


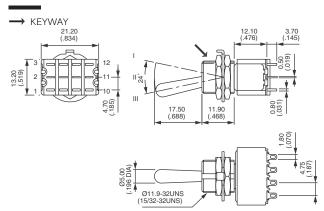


*Function 4 : DP in 4P case - specify CT or TH connections, see "Technical information" on website.

KEYWAY

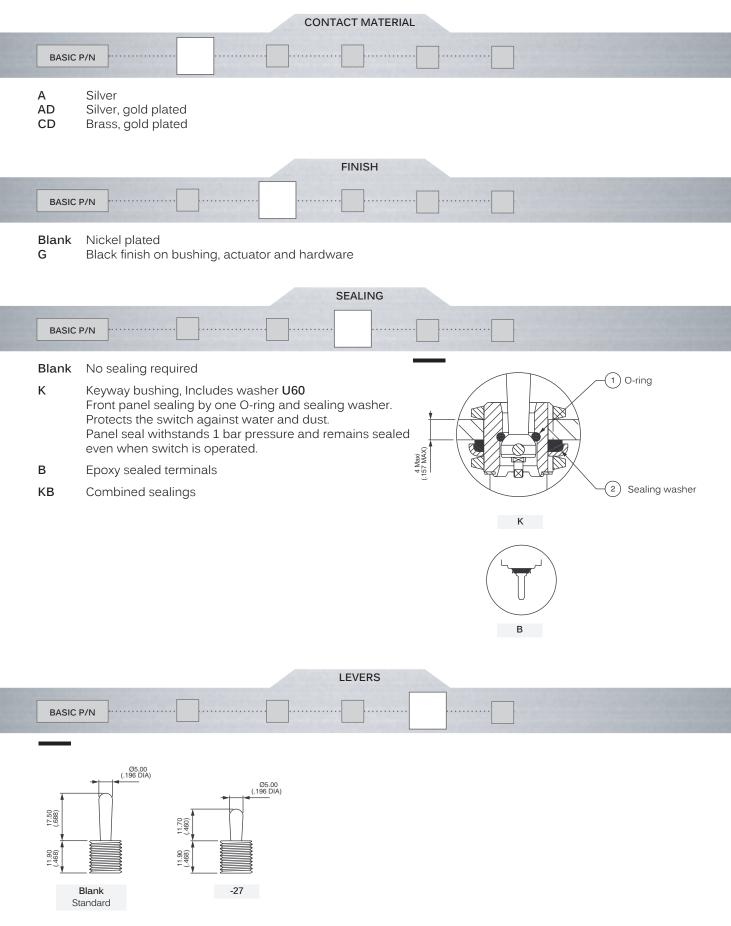






*Function 4 : DP in 4P case - specify CT or TH connections, see "Technical information" on website.

Miniature toggle switches • threaded bushing Ø 11.9 mm



APEM

Miniature toggle switches • threaded bushing Ø 11.9 mm

	AGENCY APPROVALS	
BASIC P/N		

UL CSA Blank No agency approval required.

Availability : consult factory for details of approved combinations or options.

Marking : to order switches marked UL or CSA, complete above box with desired approvals, in this order & without space (ex. : ULCSA).

6